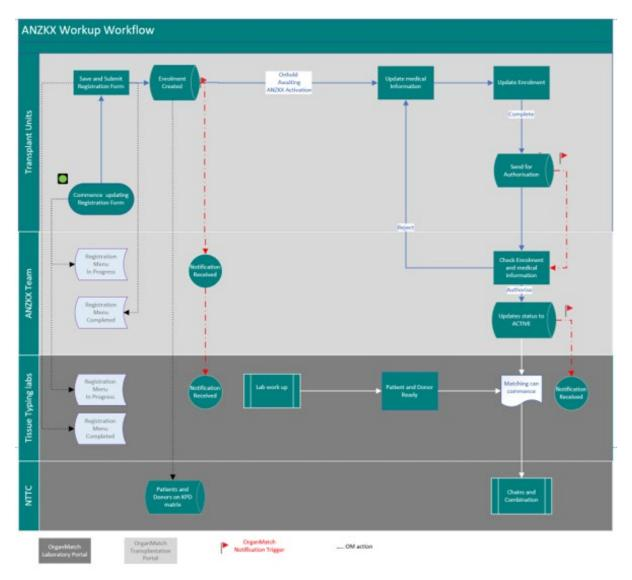
PURPOSE

This document describes the processes in OrganMatch for recipient and donor pairs enrolling in the Australian and New Zealand Paired Kidney Exchange (ANZKX) program.

The following diagram summarises process flow:



1. PATIENT AND DONOR REGISTRATION AND ENROLMENT IN ORGANMATCH

The following steps are performed by the Hospital Transplant coordinators with the appropriate access to register patients in OrganMatch.

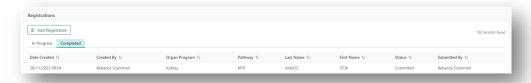
1. Log into OrganMatch Transplantation Portal and create Enrolment using the registration form. Refer to OM-022 Kidney Paired Donation (KPD) Registration-Transplantation Portal.

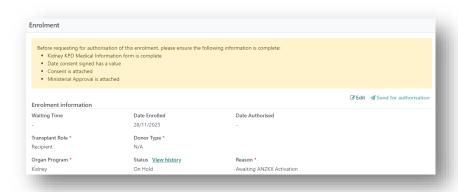


2. Once the form is **Saved**, all the information added in that session will be saved and data can still be entered into the registration form. Whilst the registration is in progress, the registration can be viewed in the **Registration Menu –In Progress** and is editable.



- When the registration is Saved and Submitted, the recipient and donor pair are enrolled in Kidney KPD program. The registration form can be viewed (and is no longer editable) in the Registration Menu Completed.
 - This will trigger a notification to the ANZKX team and the OrganMatch Lab.
 - Patient and Donor status will be Awaiting ANZKX Activation.



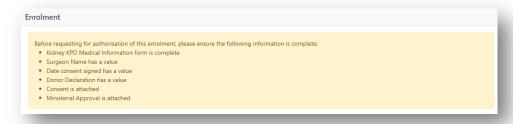


4. To continue to update data this can be done via the Person Profile, in the Kidney KPD tab of Medical Information.



5. On completion of all the required medical and enrolment information for the patient and the donor in the Enrolment, click **Send for Authorisation**.

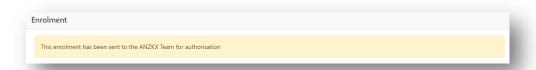
If any data is incomplete message will appear in the enrolment to prompt the user to complete.



6. Once sent for authorisation the following message will appear:

"This enrolment has been sent to the ANZKX Team for authorisation".

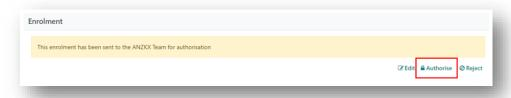
The ANZKX team will receive a notification and review the enrolment.



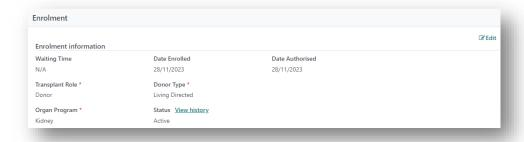
2. AUTHORISATION

The following steps are performed by the National ANZKX Team coordinators.

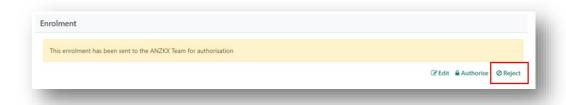
- 1. ANZKX Team reviews data and confirms that the patient and donor meet the criteria (ANZKX National Protocol).
- 2. Click **Authorise** to authorise the enrolment.



3. The status of the patient or donor will be updated to **Active** and the date of authorisation will appear in the enrolment.



- 4. A notification will be sent the OM Lab informing of the change of status.
- If the enrolment needs to be rejected, click **Reject.** The ANZKX team will contact the transplant unit prior to rejection.



VERSION: 4

EFFECTIVE DATE: 06/02/2024 PAGE 5 OF

DEFINITIONS

Term/abbreviation	Definition
ANZKX	Australian and New Zealand Kidney Exchange Program
KPD	Kidney Paired Donation
ОМ	OrganMatch
Transplantation Portal	OrganMatch portal for transplant clinicians and coordinators.

REFERENCED EXTERNAL DOCUMENTS

Document title	Source
ANZKX National Protocol	Donate Life Website: https://www.donatelife.gov.au/ANZKX/information-transplant-units#accordion-0-0

REFERENCED INTERNAL DOCUMENTS

Document number	Source
OM-022	Kidney Paired Donation (KPD) Registration- Transplantation Portal

CHANGE HISTORY

Version number	Effective date	Summary of change
1	16/11/2021	First version of document
2	23/08/2022	OrganMatch Sprint 35 updates: • Section 2 updated to include the authorised date in the enrolment for patient and donor.
3	20/09/2022	OrganMatch Sprint 36 update: • Enrolment authorisation date shown

OM-029 VERSION: 4

4	Refer to footer	Update to the new template

ELECTRONIC SIGNATURE

Author	REBECCA SCAMMELL	
Approver(s)	NARELLE WATSON	