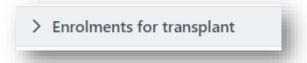
ORGANMATCH KIDNEY/PANCREAS TRANSPLANT WAITING LIST ENROLMENT- TRANSPLANTATION PORTAL

This document outlines a patient's enrolment for the Kidney/Pancreas Transplant Waiting List (TWL). A recipient can be enrolled through the Transplantation Portal using the registration functionality.

For further information on this process refer to Kidney/Pancreas Transplant Waiting List (TWL) Registration-Transplantation Portal, OM-020.

ENROLMENT

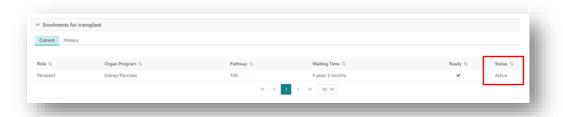
A patient's enrolment can be found on the **Match Profile** under **Enrolments for transplant**.



ENROLMENT STATUS

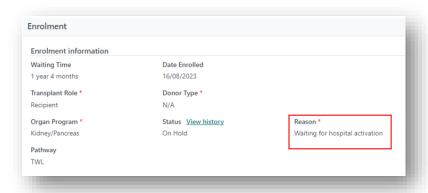
The Status of a program enrolment indicates the clinical status of a patient and can be either **Active** or **On Hold.** Status can be viewed via the pool management where patients can be bulk updated or within the current enrolment.

For further information on Pool Management refer to Pool Management-Transplantation Portal, OM-056.



When a patient is **On Hold** there must be an associated reason. The reason can be viewed in the enrolment and is used by the laboratory to manage the progress of the recipient within OrganMatch, from laboratory work up to activation.

OM-023 VERSION: 3 EFFECTIVE DATE: 23/07/2024



The user role of coordinator can make changes to the enrolment depending on the **Status** and **Reason**. The table below describes the business rules relating to this.

Status/Reason	What it Means	Change to (Status/Reason)	Will you be able to change the status
Active		On hold - Clinical Decision / notification / request	Yes
On hold - In Progress	The laboratory testing is in progress and not yet completed. This testing includes all the mandatory HLA laboratory testing requirements for listing a patient on a program.	Active	No
On hold - Clinical Decision / notification / request	The clinical or transplant unit has changed the status, usually because the patient is currently not medically fit, or is unavailable to be transplanted.	Active	Yes
On hold - Laboratory Decision	Additional testing has been initiated or there is a query related to the patients test results and the lab has placed the patient on hold to investigate further	Active	No

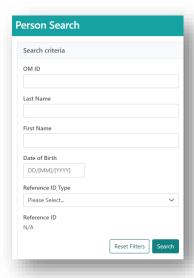
OM-023 VERSION:

EFFECTIVE DATE: 23/07/2024

Status/Reason	s/Reason What it Means Change to (Status/Reason)		Will you be able to change the status	
On hold - Waiting for Hospital activation	The testing is complete, and the patient is waiting on you to activate when ready. Readiness will need to be checked before changing the status to Active.	Active	Yes	
On hold – Change in Sensitisation Category	The patient's antibody profile has changed, and an unacceptable antigen (UA) and sensitisation category review are required by the Laboratory for matching.	Active	No	

UPDATE STATUS FROM ACTIVE TO ON HOLD

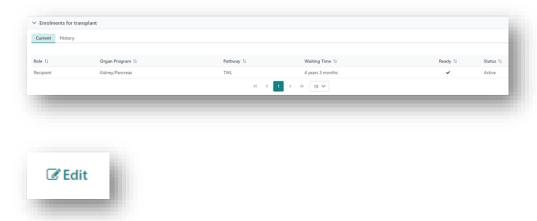
1. Search for the patient under **Person Search**.



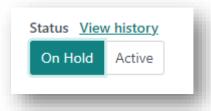
2. From the **Person** record click **Enrolments for transplant.**



3. Click on the current enrolment and click Edit.



4. Select On Hold. The Reason will default to Clinical decision/notification/request.



5. Click Save.



6. A notification is generated to the Laboratory Portal that the enrolment has been updated.

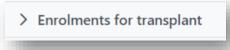
UPDATE STATUS FROM ON HOLD TO ACTIVE

If a patient is **On Hold - due to clinical decision / notification /request** or **Waiting for hospital activation**, a coordinator role will be able to change the status to **Active**.

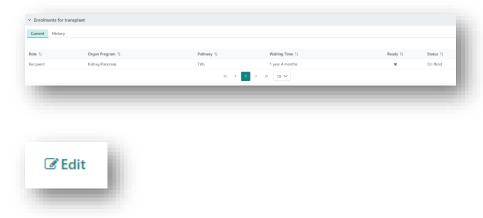
1. Search for the patient under **Person Search**.



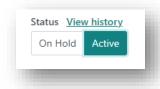
2. From the **Person** record click **Enrolments for transplant.**



3. Click on the current enrolment and click **Edit**.



4. Select **Active**.



ORGANMATCH KIDNEY/PANCREAS TRANSPLANT WAITING LIST ENROLMENT- TRANSPLANTATION PORTAL

5. Click Save.

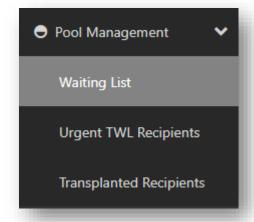


6. A notification is generated to the Laboratory Portal that the enrolment has been updated.

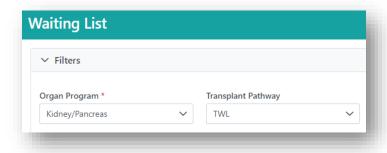
BULK STATUS UPDATE

The enrolment status can be updated from Pool Management in the Waiting List page. This allows the user to update multiple patients at the same time.

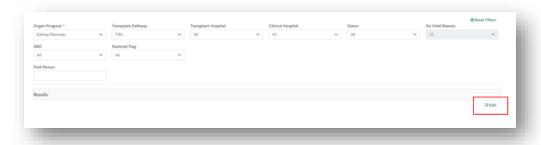
1. Click Pool Management menu item and select Waiting List.



OM-023 VERSION: 3 2. Select **Kidney/Pancreas** from the **Organ Program** dropdown and **TWL** from the **Transplant Pathway** dropdown.



3. Click Edit.

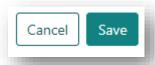


The **Status** column is now editable with a dropdown selection of **Active** or **On Hold**.



Note: On Hold recipients can only be updated to active with specific on hold reasons. See **Error! Reference source not found.** for further information.

4. Select the required status for the relevant recipients and click **Save**.

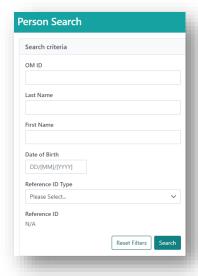


5. The recipient's status is updated with the change displayed in the enrolment under **View History**. See **View the Status Change History** for further information.

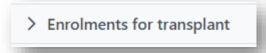
END AN ENROLMENT

If a patient's enrolment is ended, they will be removed from the program and will need to be registered again to be activated onto the Transplant Waiting List.

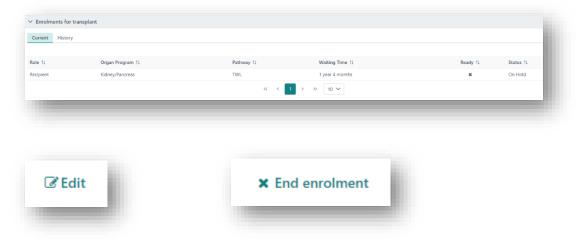
1. Search for the patient under **Person Search**.



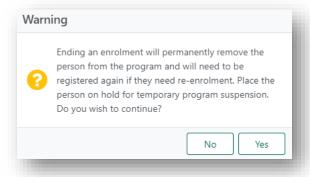
2. From the **Person** record click **Enrolments for transplant.**



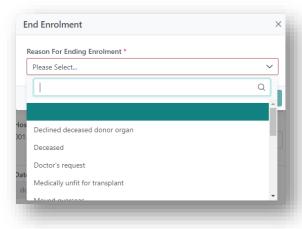
3. Click on the current enrolment and click Edit. The Edit button turns to the End enrolment button.



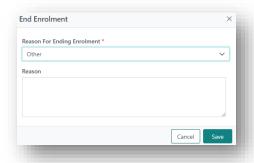
4. Click **End enrolment**. A warning message will appear. Click **Yes**.



5. Select the **Reason For Ending Enrolment** from the drop-down list.



6. If the reason **Other** is selected, additional information in the **Reason** free text field should be entered.



7. Click Save.

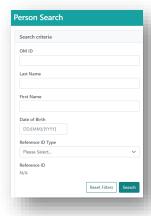


8. A notification is generated to the Laboratory Portal that the enrolment has been ended.

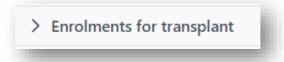
VIEW THE STATUS CHANGE HISTORY

Any change to the status is tracked in OrganMatch. Users can see who made the change and the date and time it was changed.

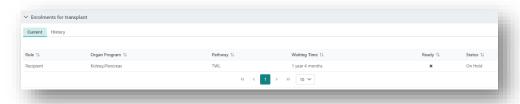
1. Search for the patient under **Person Search**.



2. From the **Person** record click **Enrolments for transplant.**



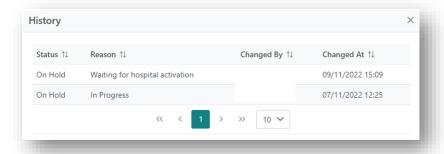
3. Click on the current enrolment.



4. Click on View history.



5. A **History** box will open listing all the changes of status.



Note: Coordinators can make changes to a patient status so there is no need to request the lab change a patient status, add a note requesting a change of status or upload an enrolment form to change status.

ORGAN SPECIFIC DATA FIELDS

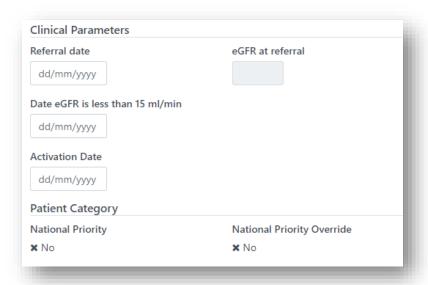
Kidney/Pancreas enrolments have organ specific data fields that can affect readiness for matching.

For further information on readiness for matching refer to Readiness Criteria- Transplantation Portal, OM-035.

KIDNEY/PANCREAS TWL DATA FIELDS

The Kidney TWL program has additional data fields in the enrolment which are editable only via the Transplantation Portal.

The Enrolment pop-up box contains the following organ specific information:



Note: The National Priority value will be set by the system if the patient meets the criteria of mPRA>75% and be on dialysis. The National Priority Override can be edited in the Lab Portal.

OM-023 VERSION: 3

EFFECTIVE DATE: 23/07/2024

DEFINITIONS

Term/abbreviation	Definition
eGFR	Estimated Glomerular Filtration Rate. A key indicator of kidney function.
TWL	Transplant Waiting List
UA	Unacceptable Antigen

REFERENCED INTERNAL DOCUMENTS

Document number	Source
OM-020	Kidney/Pancreas Transplant Waiting List (TWL) Registration- Transplantation Portal
OM-035	Readiness Criteria- Transplantation Portal
OM-056	Pool Management- Transplantation Portal

CHANGE HISTORY

Version number	Effective date	Summary of change
1	22/09/2021	New document
2	21/02/2023	Adding section for ending an enrolment
3	Refer to footer	Sprint 53 updates: • Updated to include reference to bulk status update in Pool Management.
		Other changes: • Update to new template. • Include information for how the national priority field is set.

ELECTRONIC SIGNATURE

Author	REBECCA SCAMMELL
Approver(s)	NARELLE WATSON

OM-023

EFFECTIVE DATE: 22/07/